# Influence Mechanism of Epoxy Resin and Curing Agent on High-Temperature Performance of Asphalt

(Mekanisme Pengaruh Resin Epoksi dan Agen Pengawetan pada Prestasi Suhu Tinggi Asfalt)

MINGXING GAO\*, YANHUA XUE, PENG GUAN & FEILONG YUAN

## ABSTRACT

To deeply show the internal reasons for the effects of epoxy resin and curing agent on the high-temperature performance of asphalt, nine kinds of asphalt with different content of epoxy resin and curing agent were prepared. On the premise of ensuring that the softening point, penetration and ductility of epoxy asphalt no attenuation, the dynamic shear rheology test and Saybolt viscosity test were used to examine the rutting factor ( $G^*$ /sin  $\delta$ ), complex shear modulus ( $G^*$ ), phase angle ( $\delta$ ), and viscosity of asphalt with different epoxy resin and curing agent contents. With the help offluorescence microscopy, microscopic morphology was analyzed, and the micro-image was further analyzed quantitatively by using 3Dsurface and particle statistics. The results show that adding epoxy resin and curing agent into asphalt can significantly improve the rutting factor and complex shear modulus of asphalt and reduce the phase angle and the viscosity growth rate of asphalt changed from fast to slow. Fluorescence and 3Dsurface imaging results indicate when the epoxy resin and the curing agent are uniformly distributed and forms microflocculent structures, the epoxy resin can fully swell in asphalt, and the fluorescence intensity is uniform. The statistical analysis of particles shows that the improvement in high-temperature performance of asphalt by epoxy resin and curing agent results from the distribution of particle area above 26.7346 µm<sup>2</sup>. The high-temperature performance of epoxy asphalt is optimal when the content of epoxy resin and curing agent is 6 %.

Keywords: 3Dsurface; fluorescence; micromorphology; particles of statistical

## ABSTRAK

Dalam usaha secara mendalam untuk menunjukkan sebab dalaman kesan resin epoksi dan agen pengawetan pada prestasi suhu tinggi Asfalt, sembilan jenis daripada asfalt dengan kandungan resin epoksi dan agen pengawetan telah disediakan. Dalam usaha untuk memastikan takat pelembutan, penembusan dan kemuluran epoksi asfalt tiada pengecilan, ujian reologi ricih dinamik dan ujian kelikatan Saybolt digunakan untuk memeriksa faktor rut ( $G^*$ /sin $\delta$ ), modulus ricih kompleks ( $G^*$ ), sudut fasa ( $\delta$ ) dan kelikatan asfalt resin epoksi berbeza serta kandungan agen pengawetan. Dengan bantuan mikroskopi pendarfluor, morfologi mikroskopi telah dianalisis dan imej mikro dianalisis lebih lanjut secara kuantitif menggunakan statistik 3Dsurface dan statistik zarah. Keputusan menunjukkan bahawa penambahan resin epoksi dan agen pengawetan ke dalam asfalt boleh menambah baik secara signifikan faktor rut dan modulus ricih kompleks asfalt serta mengurangkan sudut fasa dan kadar pertumbuhan kelikatan asfalt berubah daripada laju kepada perlahan. Pendarfluor dan keputusan pengimejan 3Dsurface menunjukkan apabila resin epoksi dan agen pengawetan diagihkan secara seragam dan membentuk struktur mikroberflokulasi, resin epoksi boleh membengkak sepenuhnya dalam asfalt dan keamatan kependarfluoran adalah seragam. Analisis statistik zarah menunjukkan pembaikan dalam prestasi suhu tinggi asfalt oleh resin epoksi dan agen pengawetan di atas 26.7346 µm<sup>2</sup>. Prestasi suhu tinggi asfalt epoksi adalah optimum apabila kandungan resin epoksi dan agen pengawetan adalah 6%.

Kata kunci: 3Dsurface; mikromorfologi; pendarfluor; zarah statistik

## INTRODUCTION

Epoxy asphalt is a homogeneous complex composed of epoxy resin, asphalt, and curing agent (Huang 2003). Compared with other modified asphalts, epoxy asphalt has better pavement performance, thermal stability, rutting resistance, and durability (Cong et al. 2011a). In addition, it is an excellent pavement building material with broad application prospects in many engineering fields (Kang et al. 2010). With the rapid growth of road traffic demand and the change of design concept, the application of epoxy asphalt on ordinary roads has attracted increasing attention (Lu & Bors 2015). Early scholars found that adding epoxy resin could significantly improve the performance of asphalt (Jun et al. 2007; Motamedi et al. 2017; Zhendong et al. 2007). Chen et al. (2007) shows that epoxy resin can improve the high-temperature stability and road performance of asphalt. Kang et al. (2015) and Peiliang et

al. (2010) studied the effects of epoxy resin content on the rheological properties of epoxy asphalt and proved that epoxy asphalt has excellent high-temperature stability. Yin et al. (2014, 2013) evaluated the thermal, damping, and mechanical properties, morphology, and other properties of epoxy asphalt. Many studies mainly focus on the mixture ratio, mechanical analysis, structural analysis, and macro performance evaluation of epoxy asphalt. The deformation and destruction of materials result from the processes that occur in materials on microscopic and atomic scales; i.e. the properties of materials depend on the atomic and microscopic structures of materials. Among the microstructure analysis techniques of asphalt, fluorescence microscopy is the most commonly used technique to evaluate the dispersion state of polymer in polymermodified asphalt (Cong et al. 2016). Epoxy resin has a strong fluorescence when excited by blue light (488 nm), and the size and distribution of epoxy components in epoxy asphalt can be showed by fluorescence microscopy (Cabanelas et al. 2005). Yu et al. (2009) studied the influence of the ratio of epoxy asphalt and curing temperature on its performance by means of infrared spectrum and fluorescence microscopy (Cabanelas et al. 2005). The results show that with the increase of epoxy resin content, the microstructure of epoxy asphalt changes from dispersed structure to network structure. Dong and Li (2015) studied the morphology and dynamic mechanical properties of epoxy asphalt with fluorescence microscopy and dynamic mechanical analyzer. The results showed that when the content of epoxy resin was more than 3 %, stable continuous phase could be formed. Cong et al. (2019) studied the microstructure of epoxy asphalt binder with fluorescence microscopy and observed its phase transition. Therefore, the microstructure analysis of epoxy asphalt is a necessary means to study its macro performance changes, but only the qualitative analysis of the morphology of epoxy asphalt (Cong et al. 2011b; Si et al. 2019).

The main purpose of this research was to use fluorescence microscopy to combine qualitative and quantitative analyses and to make a deep analysis of the internal correlation between high-temperature physical properties and microstructure of epoxy asphalt under different content of epoxy resin and curing agent. Moreover, we attempt to show the micromechanism underlying the changes in high-temperature performance of epoxy asphalt, and put forward the suitable content of epoxy resin and curing agent in road epoxy asphalt.

#### MATERIALS AND METHODS

The base asphalt model selected is SK90#; the physical properties of the asphalt are summarized in Table 1. The epoxy resin was E-44 (6101), and the curing agent was a low-molecular polyamide 650. Both were supplied by Shandong Deyuan Epoxy Technology Co. LTD.

The preparation process of epoxy asphalt is as follows. Heat the epoxy resin and curing agent to 60°C and mix them at a ratio of 1:1 (The epoxy resin and curing agent are hereinafter referred to as the epoxy system), producing the epoxy system. Heat the matrix asphalt to 150°C. Mix the epoxy system with the asphalt for 4 min, incubate at 150°C in an oven for 3 h, cure in a 60°C oven for 4 days, and store 1 day at room temperature before testing (Fu et al. 2007). The content of epoxy system in the epoxy asphalt was set as 2, 3, 4, 5, 6, 7, 8, 9, and 10%, respectively. As shown in Table 2.

The softening point, penetration, and ductility of the cured epoxy asphalt were determined according to the test specification of the asphalt and asphalt mixture for highway engineering (JTG E20-2011). The viscosity of epoxy asphalt was measured by a heavy oil viscometer. A dynamic shear rheometer (DSR) was used for temperature scanning of epoxy asphalt. The temperature range was 42-82°C, and a scan was performed every 4°C.

Fluorescence microscopy is the most commonly used technique to evaluate the dispersion state of polymer in polymer-modified asphalt (Cong et al. 2016). Epoxy resin has a strong fluorescence when excited by blue light (488 nm), and the size and distribution of epoxy components in epoxy asphalt can be shown by fluorescence microscopy (Cabanelas et al. 2005). The microscopic samples were prepared by the pressing method. In the pressing method,

Physical property	Measured value	
Penetration (25 °C, 5 s,100 g, 0.1 mm)	81	
Softening point (°C)	45.5	
Ductility (10°C, cm)	>100	
Ductility (15°C, cm)	>100	
Viscosity (60°C/Pa·s)	156.8	

TABLE 1. Physical properties of asphalt

TABLE 2. Epoxy modified asphalt with different content

Serial number	1	2	3	4	5	6	7	8	9
Epoxy resin and curing agent	2%	3%	4%	5%	6%	7%	8%	9%	10%

a small drop of the asphalt is placed between two heated microscope glass slides and pressed to form a thin film (Sengoz & Isikyakar 2008). The prepared samples were 200 times larger than the blue channel of the fluorescence microscope for image acquisition.

The larger the magnification of the microscope, the smaller the field of view. In order to obtain images with wider field of view under high resolution, the image analysis results are more scientific and universal. Use the image stitching function, with the first image acquired by the microscope as the starting point, a marking point at the lower right corner was selected, and four images were continuously collected with a 25% overlap in a counterclockwise direction. LAMOS Pro software was used to splice the collected images. The splicing effect is shown in Figure 1. The splicing image was processed by gray scale and binarization, and 3D surface renderings and particle statistical analysis were used to study the effects of particle morphology, distribution, size, and number in the microscopic image on the high-temperature performance of epoxy asphalt.

## RESULTS AND DISCUSSION

### PHYSICAL PROPERTIES

#### The three major indices

The three major indices of asphalt are softening point, penetration and ductility. Generally, three major indexes are used to characterize the road performance of asphalt. Before further study on epoxy asphalt, it is necessary to ensure that the three major indices of epoxy asphalt meet the road requirements.

The softening point represents the high-temperature stability of asphalt; as the softening point increases, its

high-temperature stability also increases (Rafi et al. 2018). The needle penetration can reflect the consistency of asphalt, and as the needle penetration decreases, the consistencies of asphalt and hardness both increase. The ductility index can indicate the low-temperature performance of asphalt. As the ductility value increases, the low-temperature performance improves (Sun et al. 2017; Yildirim 2007). The measurement results of these three major indices of epoxy asphalt are shown in Table 3. As the epoxy system content increases, the softening point of asphalt increases, indicating that the epoxy system can improve the stability of asphalt at high temperature. The penetration degree of asphalt decreases with increased epoxy system content, indicating that the consistency of asphalt increases and asphalt becomes harder with increasing epoxy system content. The ductility of asphalt decreases with increasing epoxy system content, indicating that the epoxy system reduces the low-temperature performance of asphalt.

According to the Technical Specification for Highway Asphalt Pavement Construction (JTG-F40-2004), all three indices of epoxy asphalt meet the required pavement performance of asphalt. According to the presented experimental results, the epoxy system can improve the high-temperature stability of asphalt, but it has a certain weakening effect on the low-temperature performance of asphalt. Therefore, the epoxy system content in epoxy asphalt should not be too high.

### VISCOSITY ANALYSIS

The kinematic viscosity is the ratio of the dynamic viscosity of the fluid to the density  $\rho$  of the fluid at the same temperature. It is a measure of the flow resistance of the asphalt under gravity, and it is used to characterize the

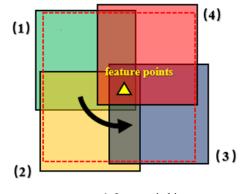


FIGURE 1. Image stitching

TABLE 3. Physical properties of epoxy asphalt with different epoxy system content

Content (%)	2	3	4	5	6	7	8	9	10
Softening point (°C)	54.8	56.6	58.7	62.1	65	65.5	65.2	65.4	68.6
Penetration (25°C, 5 s,100 g, 0.1 mm)	39.7	36.4	38.5	35.5	34.2	30.2	29.1	28.3	26.8
Ductility (25°C, cm)	551.0	509.7	467.2	405.7	420.3	386.0	319.0	305.0	204.3

high-temperature performance of the bituminous material. A higher viscosity corresponds to a better temperature performance of the asphalt (Chen et al. 2019). The viscosity of the epoxy asphalt was tested by a Saybolt viscometer, and the kinematic viscosity of epoxy asphalt with different epoxy system content was obtained by instrument conversion. The test results are shown in Figure 2.

The figure shows that as the epoxy system content increases, the viscosity value globally increases. When the epoxy system content is less than 6%, the viscosity of epoxy asphalt increases rapidly. When the epoxy system content is 6%, the viscosity of epoxy asphalt increases sharply. However, as the epoxy system content increases further, asphalt viscosity slowly rises, showing that the epoxy system can improve the high-temperature stability of asphalt.

## DSR ANALYSIS

Superpave uses the rutting factor (G\* /Sin  $\delta$ ) to indicate the permanent deformation resistance of asphalt as a measure of the high-temperature performance of asphalt (Zhang et al. 2017). The complex shear modulus(G\*) represents the total resistance of asphalt under repeated shear deformation. The phase  $angle(\delta)$  reflects the proportional relationship between the lost elastic modulus and the stored elastic modulus in complex shear modulus(G\*) and is the lag degree index of strain phase to stress (Cong et al. 2016). The shear deformation resistance of epoxy asphalt is analyzed by measuring G\* and  $\delta$  and calculating the rutting factor at different temperatures. The rutting factor for epoxy asphalt with different epoxy system content and at different temperatures is shown in Figure 3.

According to the SHRP study, as the rutting factor increases, the rutting resistance performance of the asphalt increases (Yao et al. 2013). As shown in Figure 3(a), as the temperature increases, the rutting factor decreases, indicating a decrease in rutting resistance of the asphalt. When the temperature is constant, the rutting factor of epoxy asphalt is 6% > 9% > 7% > 10% > 5% > 8% > 4% > 3% > 2%, while the rutting factor of the base asphalt is the lowest, showing that the addition of epoxy system increases the deformation resistance and improves the high-temperature stability of asphalt.

The phase angle( $\delta$ ) and the complex shear modulus(G\*) characterize the viscoelastic properties of the asphalt. The complex shear modulus(G\*) is composed of two parts, i.e.

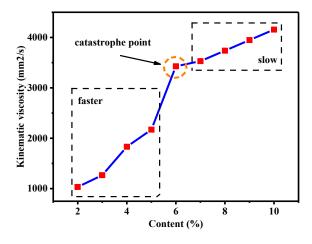


FIGURE 2. Viscosity of epoxy asphalt of different content

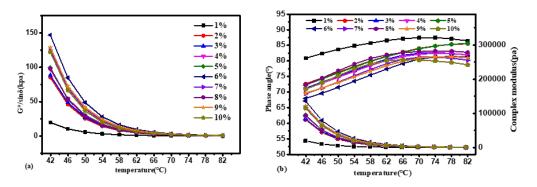


FIGURE 3. (a) Rutting factor-temperature diagram, and (b) Complex shear modulus-temperature and phase angle-temperature diagram

the elastic modulus  $G^* = G^* \cos \delta$  and the viscous modulus  $G^*=G^*$  /Sin  $\delta$ . As phase angle decreases, asphalt more closely resembles an elastomer, therefore, the hightemperature deformation resistance is higher. Conversely, as phase angle increases, asphalt more closely resembles a viscous body. A higher  $G^*$  and a lower  $\delta$  are desired for rutting resistance (Ahmedzade 2013). As shown in Figure 3(b), as the temperature increases, the complex shear modulus of asphalt decreases. At the same temperature, the complex shear modulus of epoxy asphalt is 6% > 9%> 7% > 10% > 5% > 8% > 4% > 3% > 2%, indicating that an epoxy system content of 6% has the best hardening effect on asphalt. The phase angle gradually increases with temperature, indicating that the elastic component of the asphalt decreases when the viscous component increases and that the epoxy asphalt more closely resembles a viscous body under high-temperature conditions. At the same temperature, the epoxy system can significantly reduce the phase angle of the base asphalt, indicating that the epoxy system can effectively increase the high-temperature performance of the asphalt and that the epoxy asphalt has good elastic recovery ability and high-temperature stability.

The mentioned analyses indicate that with increasing epoxy system content, the softening point of asphalt increases, the penetration degree decreases, and ductility decreases. The viscosity increases as the epoxy system content increases, and the viscosity increases sharply when the content reaches 6%. The DSR results show that the epoxy system can significantly improve the rutting factor and complex shear modulus of asphalt, reduce the phase angle, and improve the high-temperature stability and shear resistance of asphalt. From the perspective of road performance and economics, optimal performance was achieved at an epoxy system content of 6%.

#### MICROMORPHOLOGY ANALYSIS

## Morphology

The properties of polymer-modified asphalt depend on the fining degree of modifier and the distribution uniformity in the matrix asphalt. The microstructure of modified asphalt can effectively be used to evaluate the effects of the modification (Kui 2013). Fluorescence microscopy is the most valuable method to study the morphology of polymer-modified asphalt (Sengoz & Isikyakar 2008). To characterize the effects of epoxy system on asphalt morphology and high-temperature performance, the microstructure of nine kinds of epoxy asphalt, with different epoxy system content, was determined by fluorescence microscopy. In fluorescent images, the asphalt is yellow, and the epoxy is tinted or bright white. Microscopic images of epoxy asphalt with different epoxy system content are shown in Figure 4.

When low concentrations of epoxy system are added to the asphalt, the epoxy resin is more dispersed in the asphalt, the particle size is small and uniform, the formation of microflocculent structures is decreased, and the effects on asphalt morphology are weak. At an epoxy system content (>6%), the epoxy resin exhibits a microflocculent structure and granular structure distribution, and as the epoxy system content increases, the granular structures increase and the epoxy system is superimposed and condensed, so that the consistency of the asphalt increases and the asphalt becomes harder, causing a certain weakening effect on the asphalt at low temperatures. When the epoxy system content is 6%, the distribution of granular structures is low, the epoxy system forms microflocculent structures (as shown in Figure 5(e)), and the asphalt is the strongest. In addition, the epoxy resin and asphalt are continuous and interlock, which can be beneficial to the asphalt macrostructure and improve the high-temperature stability.

### 3D Surface

3D imaging technology is one of the most advanced computer display technologies in the world. It can accurately display the microscopic overall structure of epoxy asphalt with different epoxy system content. The 3D surface measurement parameters were defined by participants of the first European Community Workshop in 1991 to complement traditional 2D metrology parameters. The 3D surface measurement parameters comprise four general categories: amplitude, spatial, hybrid, and functional. The amplitude parameters are based on overall heights and include the root-mean-square of height distribution, skewness (or the degree of asymmetry of a surface height distribution), degree of peaked ness of a surface height distribution, and the average of the highest and lowest points.

This paper uses the 3D surface technology of Lycra's LAMOS Pro software to process the stitched microscopic image to obtain 3D surface renderings. In Figure 5, the convex substance in the figure is the distribution state of the epoxy system on the microscopic pattern, and the different protrusion colors represent the intensity of the fluorescence excited by the epoxy resin in the asphalt (Cabanelas et al. 2005). When the epoxy resin swells sufficiently, it is slightly flocculent in the asphalt, and the fluorescence intensity is weak. When the swelling of epoxy resin is not sufficient, it shows a granular distribution in the asphalt.

According to the 3D surface effect diagram of epoxy asphalt with different epoxy system content, as the amount of epoxy resin decreases, the height of the protrusions in the 3D image decreases and tends to be highly uniform, and the shape and size of the raised epoxy resin tend to be uniform. When the amount of epoxy system is small, the polymer distribution in the epoxy asphalt is decreased gradually. When the content is 2 %, the polymer distribution is the lowest, the height and number of protrusions are low, and epoxy resin has weak fluorescence. When the content of epoxy system increases, the protrusion distribution tends to be denser, and when it reaches 10 %, the protrusion distribution reaches its maximum, and the epoxy resin fluorescence is strong, indicating that the epoxy system in




FIGURE 4. Microstructure of epoxy asphalt with different epoxy system content (a) 2 wt. %, (b) 3 wt. %, (c) 4 wt. %, (d) 5 wt. %, (e) 6 wt. %, (f) 7 wt. %, (g) 8 wt. %, (h) 9 wt. % & (i) 10 wt. %

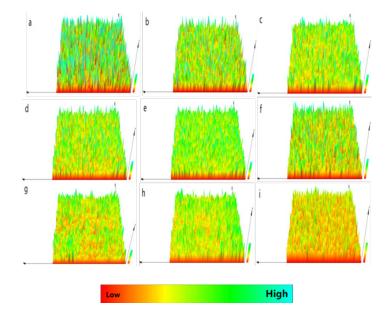


FIGURE 5. 3D surface images of epoxy asphalt with different epoxy system content. 10 wt. %, (b) 9 wt. %, (c) 8 wt. %, (d) 7 wt. %, (e) 6 wt. %, (f) 5 wt. %, (g) 4 wt. %, (h) 3 wt. % & (i) 2 wt. %

asphalt is not fully swollen but is mainly distributed as particle structures. When the epoxy system content is 6 %, the polymer distribution is relatively uniform and the fluorescence intensity is uniform, showing a microflocculent structure distribution, indicating blending at 6 %. At higher epoxy resin amounts, it can fully swell. This shows that the epoxy resin can fully swell when the content is 6 %. As shown in Figure 6, the distribution of epoxy system at high concentrations is less uniform than at low concentrations. The main reasons are the following: as the content increases, the epoxy system exhibits a granularmicroflocculent-granular structure transition. An epoxy system content of 6 % yields good results; When the content reaches 6 %, the epoxy resin can fully react in asphalt and show the appearance of microflocculent structure, and the macroscopic structure of epoxy asphalt has good elastic resilience and stable high-temperature performance.

## STATISTICAL ANALYSIS OF PARTICLES

When analyzing the microstructure, the size, morphology, and distribution of particles in the matrix are very important to the properties of materials (Hou 2006). The microscopic images were analyzed for particle size using the area as a parameter. The image was binarized and segmented to extract the epoxy resin particles in the image, and the total number of particles, area content, minimum particle area, maximum particle area, and average particle area of the image were determined. The particle area is the number of pixels occupied by the particles, namely, the pixels contained in the region and the boundary. The statistical results are shown in Table 4.

As shown in Table 3, as the content of epoxy system increases, the number of particles increases. When the content reaches 6%, the growth rate of the number of total particles in epoxy asphalt samples increases. The area content of epoxy system particles in asphalt increases as the number of particles increases. The minimum particle area of epoxy asphalt with different epoxy system content is the same, and the average particle area increases with increasing epoxy asphalt content, but the maximum particle area is different from the content of epoxy asphalt. When the content of epoxy system is 6 %, the maximum particle area increases sharply.

According to the microscopic morphology, 3D surface images, and mechanical properties, the viscosity of epoxy

TABLE 4. Descriptive statistics of	particle parameters of ep	poxy asphalt with different ep	oxy system content (u	nits/picture element)

Content (%)	Number of particles	Area of content(%)	Minimum particle area	Maximum particle area	Average particle area
2	1266	1.71	0.1736	5.3820	0.4696
3	1979	3.03	0.1736	16.2500	1.1497
4	2056	4.74	0.1736	27.3958	1.4141
5	2265	6.31	0.1736	32.3562	1.8263
6	2468	7.86	0.1736	38.3564	2.4562
7	3126	7.10	0.1736	32.1352	2.5265
8	3358	8.45	0.1736	32.8215	2.6432
9	3066	10.53	0.1736	36.7361	3.2942
10	3392	12.02	0.1736	35.5902	3.3983

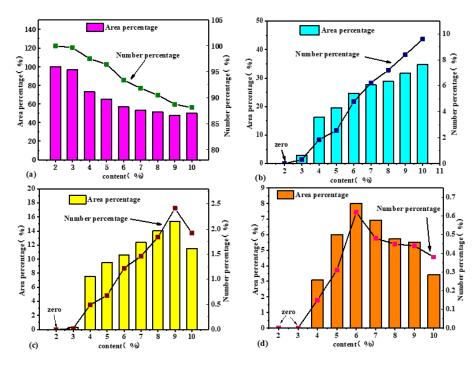


FIGURE 6. The particle size distribution of epoxy resin in different areas (a) 0.1736-9.0249, (b) 9.0249-17.8798, (c) 17.8798-26.7346 & (d) >26.7346

asphalt increases sharply when the content is 6 %. When the content is more than 6 %, the viscosity tends to rise gently, which is reflected in the microscopic morphology. When the epoxy system content reaches 6 %, the growth rate of the total particle number in the epoxy asphalt sample is accelerated, indicating that the large increase in the number of particles in the asphalt sample inhibits the increase of the viscosity of the epoxy asphalt; the epoxy system reaches 6 % in the 3D surface effect diagram. The morphology of the microfloccule-like structures in the asphalt is a result of the face that the ratio of the maximum particle area and the particle area to the total area increases significantly when the content is 6 %, indicating that the microflocculent structure is determined by the large particle area.

Through segmenting the threshold interval, the obtained threshold range is divided into sections, and the distribution of the number of epoxy resin particles in different particle area sections is obtained, as shown in Figure 6.

The distributions of epoxy resin particles in nine kinds of epoxy asphalt are presented in Figure 6(a)-6(d). When the content of epoxy system is low, the particle area is mainly distributed in the interval of 0.1736-9.0249  $\mu$ m<sup>2</sup>, and the area of the particles distributed in the range of 0.1736-9.0249  $\mu$ m<sup>2</sup> is more than 99 % when the content is 2 % and 3 %. When the content is increased to 6 %, the particle area is mostly distributed above 26.7346  $\mu$ m<sup>2</sup>. When the content is more than 6 %, the particle area is mainly distributed in the ranges of 9.022-17.8798  $\mu$ m<sup>2</sup> and 17.8798-26.7346  $\mu$ m<sup>2</sup>, and there are a large number of particles.

According to our analysis of the microstructure, 3D surface images, and mechanical properties, when the content of epoxy system is low, the particle area is mainly distributed in the interval of  $0.1736-9.0249 \,\mu\text{m}^2$ , and when the particles cannot form a continuous phase, this distribution structure has a weak effect on the high-temperature stability of epoxy asphalt. When the content is high, the particles forming a large area are fewer, and the particles are mainly concentrated in the range of  $9.024-26.7346 \,\mu\text{m}^2$ ; when the number of particles is high, this distribution structure has an inhibitory effect on the high-temperature stability of epoxy asphalt. When the content is 6%, the particle area is mainly distributed above 26.7346  $\mu\text{m}^2$ . This distribution structure plays a decisive role in the mechanical properties of epoxy asphalt.

## CONCLUSION

The physical properties and microstructure of epoxy asphalt with 2% - 10% epoxy resin and curing agent were tested, the following conclusion can be drawn:

According to the softening point, penetration, ductility, viscosity, and DSR test results, the epoxy resin and curing agent can improve the high-temperature stability of asphalt. Based on road performance and economic benefits, epoxy asphalt with 6 % epoxy resin and curing agent has more advantages in high-temperature performance than other contents. The change of microstructure shows that the high-temperature stability of asphalt can be improved when the epoxy resin is distributed in microfloccule structure. As the content of epoxy resin and curing agent increases, the microstructure of epoxy asphalt exhibits a granularmicroflocculent-granular structure transition. The change of 3D surface image shows that when the epoxy resin and the curing agent are uniformly distributed and forms microflocculent structures, the fluorescence intensity is uniform, which indicates that the epoxy resin is fully swelling in asphalt. According to the particle statistical analysis, the particles with an area of  $0.1736-9.0249 \,\mu\text{m}^2$ , this distribution structure has a weak effect on the hightemperature stability of epoxy asphalt. The particle area is mainly concentrated in the range of  $9.024-26.7346 \,\mu\text{m}^2$ , more particles and less particles in large area, this distribution structure has an inhibitory effect on the hightemperature stability of epoxy asphalt; the particle area is mainly distributed above  $26.7346 \,\mu\text{m}^2$ . This distribution structure plays a decisive role in the mechanical properties of epoxy asphalt. When the content reaches 6 %, the epoxy resin can fully react in asphalt and form microflocculent structure, the particle area is mainly distributed above 26.7346 µm<sup>2</sup>, This distribution structure gives the asphalt better performance at high temperatures. It shows that the mechanical properties of epoxy asphalt at high temperature depend on its high-temperature structure.

#### ACKNOWLEDGEMENTS

The author would like to acknowledge Inner Mongolia Hongruilu Road and Bridge Engineering Science and the Technology Research Institute for its research funding program that has enabled this paper to be written. Many thanks to the teachers and students of the scientific research team for their help.

#### REFERENCES

- Ahmedzade, P. 2013. The investigation and comparison effects of SBS and SBS with new reactive terpolymer on the rheological properties of asphalt. *Construction and Building Materials* 38: 285-291.
- Cabanelas, J.C., Serrano, B., Gonzalez, M.G. & Baselga, J. 2005. Confocal microscopy study of phase morphology evolution in epoxy/polysiloxane thermosets. *Polymer* 46(17): 6633-6639.
- Chen, X., Li, C., Jiang, Y., Zhang, W. & Xu, G. 2019. Comparisons with high viscosity additive effects on base and modified asphalt. *Petroleum Science and Technology* 37(11): 1331-1337.
- Chen, X.H., Huang, W. & Qian, Z.D. 2007. Interfacial behaviors of epoxy asphalt surfacing on steel decks. *Journal of Southeast University* 23(4): 594-598.
- Cong, P., Luo, W., Xu, P. & Zhang, Y. 2019. Chemical and physical properties of hot mixing epoxy asphalt binders. *Construction and Building Materials* 198: 1-9.

- Cong, P., Tian, Y., Liu, N. & Xu, P. 2016. Investigation of epoxy-resin-modified asphalt binder. *Journal of Applied Polymer Science* 133(21). Doi: 10.1002/app.4340.
- Cong, P., Chen, S. & Yu, J. 2011a. Investigation of the properties of epoxy resin-modified asphalt mixtures for application to orthotropic bridge decks. *Journal of Applied Polymer Science* 121(4): 2310-2316.
- Cong, P., Chen, S., Yu, J. & Chen, H. 2011b. Compatibility and mechanical properties of epoxy resin modified asphalt binders. *International Journal of Pavement Research and Technology* 4(2): 118-123.
- Cong, P., Yu, J. & Chen, S. 2010. Effects of epoxy resin contents on therheological properties of epoxy-asphalt blends. *Journal of Applied Polymer Science* 118(6): 3678-3684.
- Dong, Z. & Li, L.P. 2015. Study on dynamic mechanical properties and microstructure of epoxy asphalt. *Proceedings of the 2015 International Conference on Applied Science and Engineering Innovation* 12: 516-523.
- Fu, H., Xie, L., Dou, D., Li, L., Yu, M. & Yao, S. 2007. Storage stability and compatibility of asphalt binder modified by SBS graft copolymer. *Construction and Building Materials* 21(7): 1528-1533.
- Hou, X. 2006. Research on the technology of powdered coal particle measurement based on image processing. Taiyuan University of Technology.
- Huang, W. 2003. Epoxy asphalt concrete paving on the deck of long-span steel bridges. *Chinese Science Bulletin* 48(21): 2391-2394.
- Jun, Y., Aizhu, L.H., Dengquan, Y. & Jianwei, W.A. 2007. Evaluation of modification effects of epoxy resin based on performance of asphalt mixtures. *Journal of Southeast University* 23(1): 122-126.
- Kang, Y., Song, M., Pu, L. & Liu, T. 2015. Rheological behaviors of epoxy asphalt binder in comparison of base asphalt binder and SBS modified asphalt binder. *Construction and Building Materials* 76: 343-350.
- Kang, Y., Wang, F. & Chen, Z.M. 2010. Performance optimization and bimodal morphology of advanced epoxy asphalt.
- Kui, H. 2013. Microstructure quantitative techniques and applications of sbs modified asphalt. PhD Thesis. Chang'an University (Unpublished).
- Lu, Q. & Bors, J. 2015. Alternate uses of epoxy asphalt on bridge decks and roadways. *Construction and Building Materials* 78: 18-25.
- Motamedi, M., Attar, M.M. & Rostami, M. 2017. Performance enhancement of the oxidized asphalt binder using epoxy resin. *Progress in Organic Coatings* 102: 178-185.
- Rafi, J., Kamal, M., Ahmad, N., Hafeez, M., Faizan ul Haq, M., Aamara, Asif, Shabbir, F. & Bilal Ahmed Zaidi, S. 2018. Performance evaluation of carbon black nanoparticle reinforced asphalt mixture. *Applied Sciences* 8(7): 1114.

- Sengoz, B. & Isikyakar, G. 2008. Analysis of styrene-butadienestyrene polymer modified asphalt using fluorescent microscopy and conventional test methods. *Journal of Hazardous Materials* 150(2): 424-432.
- Si, J., Li, Y. & Yu, X. 2019. Curing behavior and mechanical properties of an eco-friendly cold-mixed epoxy asphalt. *Materials and Structures* 52: 81. doi:10.1617/s11527-019-1382-5.
- Sun, L., Xin, X. & Ren, J. 2017. Asphalt modification using nano-materials and polymers composite considering high and low temperature performance. *Construction and Building Materials* 133: 358-366.
- Yao, H., You, Z., Li, L., Goh, S.W., Lee, C.H., Yap, Y.K. & Shi, X. 2013. Rheological properties and chemical analysis of nanoclay and carbon microfiber modifiedasphalt with Fourier transform infrared spectroscopy. *Construction and Building Materials* 38: 327-337.
- Yildirim, Y. 2007. Polymer modified asphalt binders. Construction and Building Materials 21(1): 66-72.
- Yin, C., Zhang, H. & Pan, Y. 2016. Cracking mechanism and repair techniques of epoxy asphalt on steel bridge deck pavement. *Transportation Research Record: Journal of the Transportation Research Board* 2550(1): 123-130.
- Yin, H., Zhang, Y., Sun, Y., Xu, W., Yu, D., Xie, H. & Cheng, R. 2014. Performance of hot mix epoxy asphalt binder and its concrete. *Materials and Structures* 48(11): 3825-3835. doi:10.1617/s11527-014-0442-0.
- Yin, H., Jin, H., Wang, C., Sun, Y., Yuan, Z., Xie, H., Wang, Z. & Cheng, R. 2013. Thermal, damping, and mechanical properties of thermosetting epoxy-modified asphalts. *Journal of Thermal Analysis and Calorimetry* 115(2): 1073-1080.
- Zhang, R., Wang, H., Gao, J., You, Z. & Yang, X. 2017. High temperature performance of SBS modified bio-asphalt. *Construction and Building Materials* 144: 99-105.
- Zhendong, Q.I., Sang, L. & Jian-Wei, W. 2007. Laboratory evaluation of epoxy resin modified asphalt mixtures. *Journal of Southeast University* 23(1): 117-121.

Mingxing Gao\*, Yanhua Xue & Feilong Yuan

College of Energy and Transportation Engineering

Inner Mongolia Agricultural University

Hohhot, Inner Mongolia, 010018

China

# Peng Guan

President of Hongrui Road and Bridge Engineering Science and Technology Research Institute Hinggan League, Inner Mongolia, 137400 China

\*Corresponding author; email: gaomingxing\_2000@imau.edu.cn

Received: 19 September 2019 Accepted: 4 December 2019